

UNIVERSITY OF CAMBRIDGE INTERNATIONAL EXAMINATIONS General Certificate of Education Advanced Subsidiary Level and Advanced Level

	CANDIDATE NAME		
	CENTRE NUMBER	CANDIDATE NUMBER	
* U U U U U U U U U U U U U	CHEMISTRY Paper 2 Structu	ured Questions AS Core	9701/21 May/June 2010
0 7 6 5 4 1	Candidates ans Additional Mate	swer on the Question Paper. erials: Data Booklet	1 hour 15 minutes

READ THESE INSTRUCTIONS FIRST

Write your name, Centre number and candidate number on all the work you hand in.

Write in dark blue or black pen.

You may use a pencil for any diagrams, graphs, or rough working.

Do not use staples, paper clips, highlighters, glue or correction fluid.

DO **NOT** WRITE ON ANY BARCODES.

Answer all questions.

You may lose marks if you do not show your working or if you do not use appropriate units. A Data Booklet is provided.

The number of marks is given in brackets [] at the end of each question or part question. At the end of the examination, fasten all your work securely together.

For Exam	iner's Use
1	
2	
3	
4	
5	
Total	

This document consists of **11** printed pages and **1** blank page.



Answer **all** the questions in the spaces provided.

- 1 Elements and compounds which have small molecules usually exist as gases or liquids.
 - (a) Chlorine, Cl_2 , is a gas at room temperature whereas bromine, Br_2 , is a liquid under the same conditions.

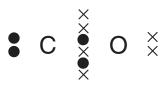
Explain these observations.

.....

-[2]
- (b) The gases nitrogen, N₂, and carbon monoxide, CO, are isoelectronic, that is they have the same number of electrons in their molecules.

Suggest why N_2 has a lower boiling point than CO.

(c) A 'dot-and-cross' diagram of a CO molecule is shown below. Only electrons from outer shells are represented.



In the table below, there are three copies of this structure. On the structures, draw a circle round a pair of electrons that is associated with **each** of the following.

(i) a co-ordinate bond	(ii) a covalent bond	(iii) a lone pair			
C × O ×	• c * o *				

[3]

For Examiner's Use (d) Hydrogen cyanide, HCN, is a gas which is also isoelectronic with N_2 and with CO. Each molecule contains a strong triple bond with the following bond energies.

For Examiner's Use

bond	bond energy/kJmol ⁻¹
–C≡N in HCN	890
N=N	994
C≡O	1078

Although each compound contains the same number of electrons and a strong triple bond in its molecule, CO and HCN are both very reactive whereas N_2 is not.

Suggest a reason for this.

......[1]

- (e) HCN reacts with ethanal, CH_3CHO .
 - (i) Give the **displayed formula** of the organic product formed.
 - (ii) What type of reaction is this?

.....

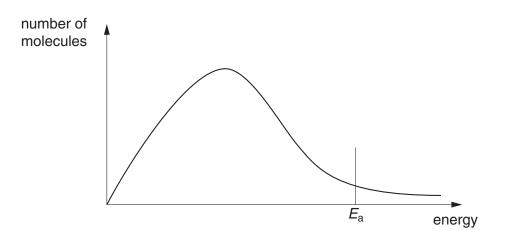
(iii) Draw the mechanism of this reaction. You should show all full and partial charges and represent the movement of electron pairs by curly arrows.

[5]

[Total: 13]

2 The diagram below shows, for a given temperature T, a Boltzmann distribution of the kinetic energy of the molecules of a mixture of two gases that will react together, such as nitrogen and hydrogen.

The activation energy for the reaction, E_{a} , is marked.



(a) On the graph above,

- (i) draw a new distribution curve, **clearly labelled T**', for the same mixture of gases at a higher temperature, **T**';
- (ii) mark clearly, as H, the position of the activation energy of the reaction at the higher temperature, T'.
- (b) Explain the meaning of the term *activation energy*.

https://xtremepape.rs/

For Examiner's Use

[3]

The reaction between nitrogen and hydrogen to produce ammonia in the Haber process is an example of a large-scale gaseous reaction that is catalysed.

For Examiner's Use

(c)	(i)	State the catalyst used and give the operating temperature and pressure of the Haber process.
		catalyst
		temperature
		pressure
	(ii)	On the energy axis of the graph opposite, mark the position, clearly labelled C, of the activation energy of the reaction when a catalyst is used.
	(iii)	Use your answer to (ii) to explain how the use of a catalyst results in reactions occurring at a faster rate.
		[3]
(d)	Two	reactions involving aqueous NaOH are given below.
		$CH_3CHBrCH_3 + NaOH \rightarrow CH_3CH(OH)CH_3 + NaBr$ reaction 1
		$HCl + NaOH \rightarrow NaCl + H_2O$ reaction 2
		rder for reaction 1 to occur, the reagents must be heated together for some time. the other hand, reaction 2 is almost instantaneous at room temperature.
	Sug	gest brief explanations why the rates of these two reactions are very different.
	read	ction 1
	read	ction 2
		[4]
		[Total: 12]

3											For							
Li	Be						Η					В	С	N	0	F	He Ne	Examiner Use
Na	U	0.	- :		0		Ξ.	0	N.I.	0	7	Al	Si	P	S	Cl	Ar	
K	Ca	Sc	Ti	V	Cr	Mn	гe	Со	Ni	Cu	Zn	Ga	Ge	As	Se	Br	Kr	
						/ in ea nent ir				ement	that	has th	ne pro	perty	desc	ribed	. Give	
	(i)	Tł	ne ele	ment	that	has a	mole	cule v	vhich	conta	ains e	xactly	eigh	t aton	ns.			
	(ii)	Tł				forms				on.								
	(iii)	Ar				oats o				cts wi	ith it.							
		•••																
	(iv)		n elen jent.	nent t	hat re	eacts v	with w	vater t	o giv	e a so	olutior	n that	can b	ehave	e as a	ın oxi	dising	
	(v)	Ar	n elen	nent v	whose	e nitra	te giv	ves a l	orowr	n gas	on th	ermal	deco	mpos	sition.			
																	[5]	

7

(b) (i) Give the formula of the oxide of the most electronegative element.

.....

(ii) Several of these elements form more than one acidic oxide. Give the formulae of two such oxides formed by the same element.

..... and

[3]

For Examiner's Use

The formulae and melting points of the fluorides of the elements in Period 3, Na to Cl, are given in the table.

formula of fluoride	NaF	MgF ₂	AlF_3	SiF ₄	PF_5	SF ₆	ClF_5
m.p./K	1268	990	1017	183	189	223	170

(c) (i) Suggest the formulae of two fluorides that could possibly be ionic.

.....

(ii) What is the shape of the SF₆ molecule?

.....

(iii) In the sequence of fluorides above, the oxidation number of the elements increases from NaF to SF₆ and then falls at ClF_5 . Attempts to make ClF_7 have failed but IF₇ has been prepared. Suggest an explanation for the existence of IF₇ and for the non-existence of ClF_7 .

[4]

[Total: 12]

(a) Complete the following reaction scheme which starts with propene. 4 In each empty box, write the structural formula of the organic compound that would Examiner's be formed.

 Br_2 KMnO₄/H⁺ $CH_3CH=CH_2$ cold, dilute Α В HBr KCN in $\rm NH_3$ aqueous in an excess ethanol С F D $H_2SO_4(aq)$ NaOH(in ethanol) heat under heat under reflux reflux Ε G

[7]

For

Use

8

https://xtremepape.rs/

(b)	Under suitable conditions, compound E will react with compound B .									
	(i)	What functional group is produced in this reaction?								
	(ii)	How is this reaction carried out in a school or college laboratory?								
		[3]								
	[Total: 10]									

9

- 5 Isomerism occurs in many organic compounds. The two main forms of isomerism are structural isomerism and stereoisomerism. Many organic compounds that occur naturally Examiner's have molecules that can show stereoisomerism, that is *cis-trans* or optical isomerism.
 - (a) (i) Explain what is meant by *structural isomerism*.

(ii) State **two** different features of molecules that can give rise to **stereoisomerism**. [3]

Unripe fruit often contains polycarboxylic acids, that is acids with more than one carboxylic acid group in their molecule.

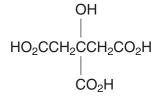
One of these acids is commonly known as tartaric acid, HO₂CCH(OH)CH(OH)CO₂H.

(b) Give the structural formula of the organic compound produced when tartaric acid is reacted with an excess of NaHCO₃.

For

Use

Another acid present in unripe fruit is citric acid,



(c) Does citric acid show optical isomerism? Explain your answer.

 A third polycarboxylic acid present in unripe fruit is a colourless crystalline solid, **W**, which has the following composition by mass: C, 35.8%; H, 4.5%; O, 59.7%.

For Examiner's Use

(d) (i) Show by calculation that the empirical formula of **W** is $C_4H_6O_5$.

(ii) The M_r of **W** is 134. Use this value to determine the molecular formula of **W**.

[3]

A sample of **W** of mass 1.97 g was dissolved in water and the resulting solution titrated with 1.00 mol dm^{-3} NaOH. 29.4 cm³ were required for complete neutralisation.

(e) (i) Use these data to deduce the number of carboxylic acid groups present in one molecule of **W**.

(ii) Suggest the displayed formula of W.

https://xtremepape.rs/

BLANK PAGE

12

Permission to reproduce items where third-party owned material protected by copyright is included has been sought and cleared where possible. Every reasonable effort has been made by the publisher (UCLES) to trace copyright holders, but if any items requiring clearance have unwittingly been included, the publisher will be pleased to make amends at the earliest possible opportunity.

University of Cambridge International Examinations is part of the Cambridge Assessment Group. Cambridge Assessment is the brand name of University of Cambridge Local Examinations Syndicate (UCLES), which is itself a department of the University of Cambridge.